

Circuit Breaker Analyzer and Microohmmeter







Circuit Breaker Analyzer and Microohmmeter

- · Circuit Breaker timing test set
- · Built-in 200 A microOhmmeter
- 16 timing channels
- Up to 4 trip/close coils control
- Motion and speed analyzer
- Static and dynamic contact resistance
 measurement
- Suitable for ehv, hv and mv circuit breakers
- Stand alone functionality no pc connection is required

Application

CBA 1000 is a unique portable, compacted and rugged tool for the complete test of all circuit breakers. It is a powerful timing and motion analyzer test set with built-in 200 A pure DC current microOhmmeter for static and dynamic contact resistance tests.

CBA 1000 is a stand alone unit with a large graphical display. The unit is supplied with TDMS analysis software. TDMS performs test results analysis and creates test reports; it allows also to pre-define test plans. TDMS is also a powerful Test and Data Management software, compatible with all ISA Test Sets.

All **CBA 1000** circuits have been designed to ensure safe and reliable operations in the noisy environment of EHV / HV / MV substations and power plants.

Characteristics

Coil operation

- . Number of circuits: 2 (1 Open and 1 Close coils); optional 4 (3 Open and 1 Close coils)
- . Type of driver: electronic; it ensures superior timing control
- . Driver characteristic: 300 V DC max; 30 A DC max
- . Operating time accuracy: 0.025% of delay \pm 50 μs
- . Measurement of the coil current: one per channel; the waveform is displayed on the dedicated channels
- . Coil current ranges: 2.5; 10; 25 A full scale, user selectable
- . In case of 4 coils option, it is possible to select the single or multiple phase opening
- . Coil current measurement accuracy: 0.5% of the reading \pm 0.1% of the selected range
- . Outputs are isolated between them

- · Large graphical high brightness sunlight display
- Analysis and result evaluation directly on the display
- Internal memory for up to 250 test results and 64 pre-defined test plans
- Cross trigger for the synchronization of up to 4 cba 1000
- TDMS software for test, results analysis and reporting

Main contact inputs

- . Number of contact inputs: 6 Main contacts (2 break per phase) plus 6 Resistor contacts (2 break per phase)
- . Resistor contact ranges: from 20 Ohm to 10 kOhm
- . Contact test voltage: 24 V. Main contact test current: 50 mA
- . Each input group is isolated with respect to the others

Event inputs

- . Number of auxiliary event inputs: 4, divided in 2 groups of 2 each
- . Capability of testing dry (24 V) or wet contacts (20 to 300 V). Test current: 2 mA

Sample rates

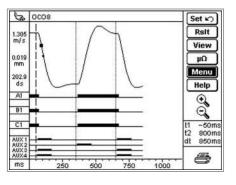
20 kHz - 10 kHz - 5 kHz - 2 kHz - 1 kHz - 500 Hz - 200 Hz - 100 Hz, 50 Hz, 20 Hz user selectable.

Timing accuracy

50 μ s ± 0.025% of the time reading at 20 kHz.

Maximum record length

1000 s.



CBA 1000 test result display

Circuit Breaker Analyzer and Microohmmeter

Analog inputs

- . Number of analog inputs: 4 (6 Optional)
- . 2 (4 optional) dedicated to Open and Close coil currents
- . 1 dedicated to Dynamic and Static Resistance Measurement. Input voltage range: ± 5 V
- . 1 dedicated to travel, velocity, station battery votage, etc. Input voltage range: \pm 5 V.; \pm 50 V; \pm 500 V, user selectable
- . Analog inputs are isolated with respect to all other circuits
- . Analog input measurement resolution: 16 bit

Programmable sequences

The user can select the following Open and Close sequences: Open; Close; Open-Close; Close-Open; Open-Close-Open.

Static and Dynamic resistance measurement (Option)

- . DC Test current: 200 A, 100 A, 20 A
- . Resistance measurement ranges 200 μOhm; 1 mOhm; 10 mOhm; 100 mOhm, user selectable
- . Resolution: 1µOhm for all ranges.
- . Resistance measurement accuracy: 1% of the reading \pm 0.2% of the range.

⊙ 200A	0 100A	0 20A	200 µ		Ω
	e test on break	PRE er phase aker test	SS STAR	T FOR TES	FINC
Test num	1000-000-000-000-000-000-000-000-000-00	1	ldc /dc	A mV	
MA PERSONAL PROPERTY.			Res.	mΩ	

Microhmmeter display

Minimum trip Voltage test (Option)

The minimum trip voltage test allows to verify the minimum trip voltage threshold and the voltage drop-off delays.

- . Two options: 250 V Max or 70 V Max
- . Maximum current: 4 A (250 V); 10 A (70 V)
- . Maximum voltage adjustement: up to 50% of V Max

Internal or external Printer (Option)

- . Optional internal thermal printer 58 mm wide
- . Optional external thermal printer: Seiko DPV-414, 112 mm wide

Test set control

. The control is local, via graphical display, keypad and pushbutton for menu selection: no PC control is necessary

Display

Large graphical high brightness sunlight display (viewing area 122 x 92 mm). Test results are displayed graphically and in table format. Zoom functions and cursors for test data analysis are directly available on the CBA 1000 display.

Interfaces to PC

2 available interfaces: USB and RS232.

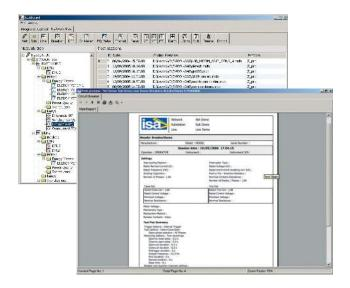
Memory size

128 Mbytes (approx. 250 results).

TDMS software

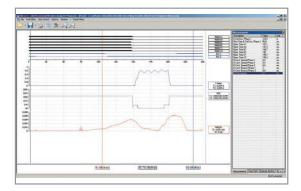
TDMS is a powerful software package, providing data management for commissioning and maintenance testing activities.

Circuit breaker data and test results are saved in the TDMS database for historical results analysis.



TDMS software has the following main features.

- . Full control of CBA 1000 functions from PC
- . Download of test plans
- . Download of test results
- . Test plans and test results can be viewed, edited in the missing descriptions, saved, printed, exported. Possibility of viewing, overlaying and gluing more results, for an easy test result comparison
- . Possibility to pre-set test plans and to upload them into the test set
- . Two cursors select measurement points and intervals
- . Zoom in and out feature
- . Enhanced measurement features for movement speed acceleration control.



Test Result Analysis

Other characteristics

CBA 1000 can operate both from mains (AC or DC) and from an internal rechargeable battery:

. Mains supply:

- From 85 to 265 V AC; 50-60 Hz
- From 100 to 350 V DC
- . Internal battery. Battery type: NiMh
- . Case: aluminium, with hinged removable cover and handle
- . Dimensions: 400(W) * 300(D) *240(H) mm

Weight: 10 kg basic unit; 11 kg with Microhmmeter module

Standard Accessories

The following accessories are supplied with the unit:

- . Mains cable
- . User's manual for hardware and software
- . Serial cable
- . Grounding cable
- . USB cable
- . Spare fuses
- . Software TDMS

Optional Accessories

The following options are available upon request:

Basic unit test cable kit

The set includes:

- . N. 3 Cables for connection to Main contacts
- . N. 2 Cables for connection to Auxiliary contacts
- . N. 1 Cable for connection to Breaker Coils
- . N. 1 Cable for Low Voltage Measurement
- . N. 1 $\,$ Kit of adaptors and N. 1 adaptor 15 cm long $\,$
- . N. 1 Cable for connection to Trasducers
- . N. 1 Kit of auxiliary cables and a kit of crocodile clamps
- . Transport Plastic bag

Additional 2 Open driving coils module

This module increases to 3 the number of Open Coils.

Built-in 200 A Static / Dynamic resistance module

With 10 m long test cables, cross section 25 sq.mm, terminated with high current clamps.

Minimum trip Voltage test

Internal thermal printer

CBA 1000 has an (optional) built-in thermal printer, 58 mm wide.

CBA Heavy duty transport case with wheels CBA plastic soft bag

Linear transducer

- . Linear transducer: TLH 150 150 mm length (IP40).
- . Linear transducer: LWG 150 150 mm length.
- . Linear transducer: TLH 225 225 mm length (IP40).
- . Linear transducer: LWG 225 225 mm length.
- . Linear transducer: TLH 300 300 mm length (IP40).
- . Linear transducer: TLH 500 500 mm length (IP40).
- . Linear transducer: LWG 500 500 mm length.

Pressure transducer: PA-21 Y 40 BAR.

Rotary transducer: IP 6501 - 355° rotation angle.

Universal transducer mounting kit

for TLH, LWG and IP travel transducers.

Hall effect clip-on transformer

it allows measuring the DC current of motors and of the auxiliary supply.

Applicable Standard

The test set conforms to the EEC directives regarding Electromagnetic Compatibility and Low Voltage instruments.

- **. Electromagnetic Compatibility:** Directive 2004/108/ EC (CE conform).Applicable standard: EN 61326:2006.
- . Low Voltage Directive: Directive 2006/95/EC (CE conform)
- . Applicable standards, for a class I instrument, pollution degree 2,
- Installation category II: CEI EN 61010-1. In particular:
- . Inputs/outputs protection: IP 2X CEI EN 60529.
- . Operating temperature: -10°C to 55 °C; storage: -20°C to 70 °C
- . Relative humidity: 0 95% without condensing

Ordering Information

CODE	MODULE
10166	CBA 1000 basic unit supplied with
10015	TDMS - Test & Data Management Software

Optional Accessories

CODE	MODULE
15166	CBA1000 Test Cables Kit with transport case
43166	Additional 2 Open Coils Module*
23166	200 A Static / Dynamic Resistance Module (with test cables 10 m terminated with clamps)*
33166	Internal Thermal Printer*; **
14102	External Thermal Printer 4.5"
18166	Heavy Duty Plastic Transport Case
19166	Plastics soft bag
34166	MTC - Minimum Trip Coil test module*; **
11166	TLH 150 Linear Transducer 150 mm
12166	TLH 225 Linear Transducer 225 mm
36166	TLH 300 Linear Transducer 300 mm
13166	TLH 500 Linear Transducer 500 mm
14166	Rotary Transducer: IP 6501 – 355° rotation angle
26166	LWG 150 Linear Transducer 150 mm
27166	LWG 225 Linear Transducer 225 mm
28166	LWG 500 Linear Transducer 500 mm
13169	Pressure Transducer PA-21 Y 40 BAR
29166	Hall effect clip-on transformer
16166	Universal Analogic Transducer mounting kit
44166	Flexible Coupling Shaft

Options with * must be specified at order.

Options with ** are exclusive each other: code 33166 Internal thermal printer cannot be ordered together with code 34166 Minimum Trip Voltage Test Module

CBA 1000





CBA 1000 - Transport case

CBA 1000 - Soft bag



Transducer case



Mounting kit



TLH linear transducer



LWG linear transducer



Rotary transducer



Hall effect clamp

_ _ _ _ _ _ _ _ _























CBA 1000 - Example of test cable kit



Office: ISA - Altanova Group Srl Via Prati Bassi 22, 21020 Taino (Va) - ITALY Phone +39 0331 95 60 81 Email isa@doble.com

www.doble.com

The product and the information contained herein may be changed at any time without prior notification. This document nor any parts thereof may not be reproduced or transmitted in any form either electronically or mechanically, including photocopying and recording, without the express written consent of ISA - Altanova Group Srl.